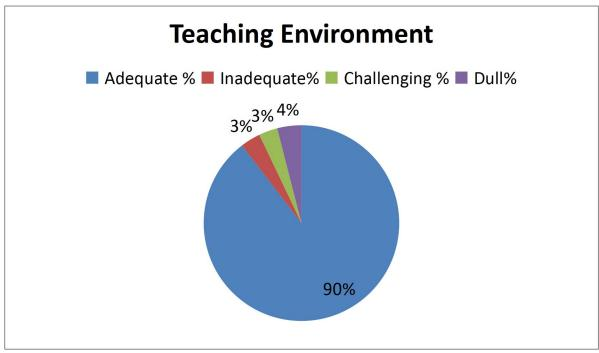
STUDENTS FEEDBACK

- 1. Total percentage of students from whom feedback is taken: student who had an attendance percentage of 75 and above
- 2. Frequency once in a semester /Year
- 3. statement of student satisfaction pertaining to significant aspects Student feedback has been analysed and corrective and effective actions have been planned accordingly.

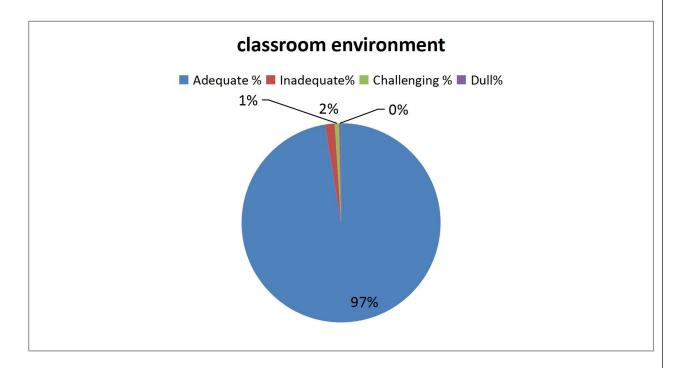
Most students have shown their satisfaction with teaching environment and classroom experience with the faculties.

a. Average of the overall statement of student satisfaction pertaining to teaching learning experience.

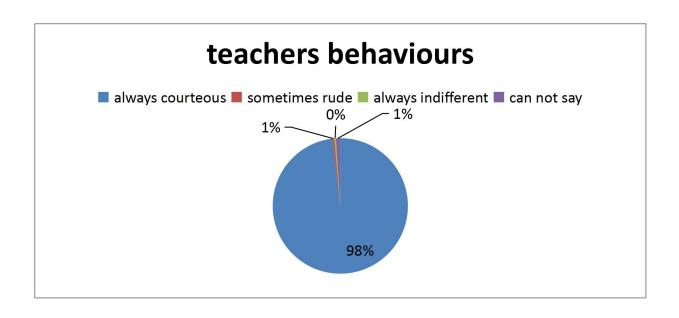


b. Average of the overall statement of student satisfaction pertaining to classroom environment.

283 responses

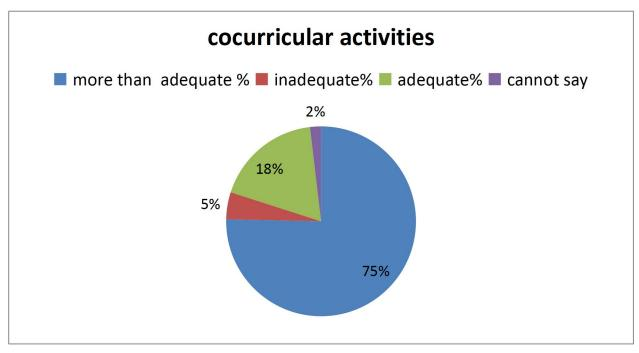


c. Average of the overall statement of student satisfaction pertaining to teachers behaviour.

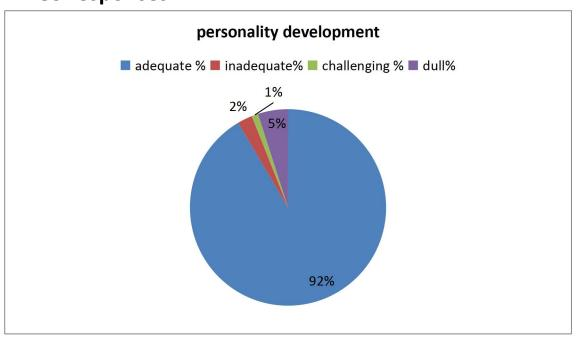


d. Average of the overall statement of student satisfaction pertaining to co-curricular activities.

283 responses



e. Average of the overall statement of student satisfaction pertaining to personality development.

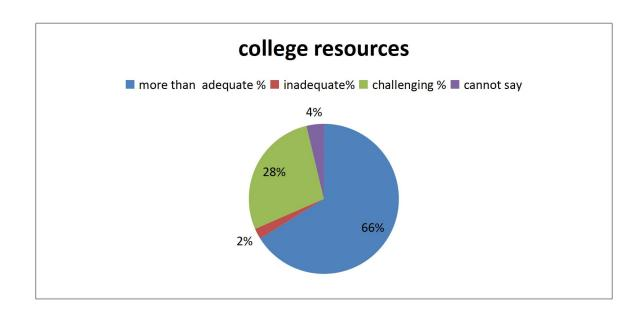


f. Average of the overall statement of student satisfaction pertaining to office facility.

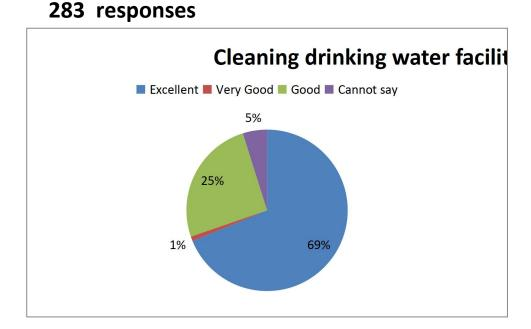
283 responses



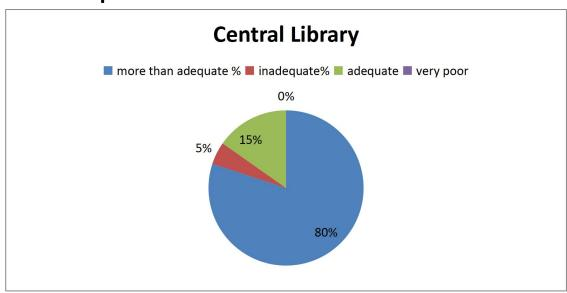
g. Average of the overall statement of student satisfaction pertaining to college resources.
283 responses



h. Average of the overall statement of student satisfaction pertaining to clean drinking water facility.

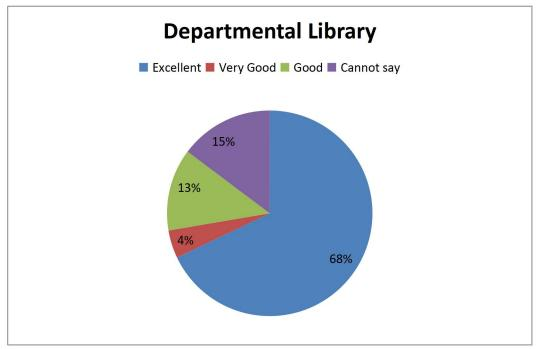


I. Average of the overall statement of student satisfaction pertaining to central library.

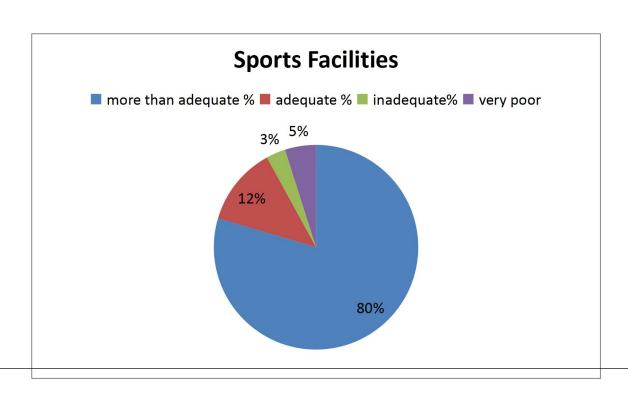


j. Average of the overall statement of student satisfaction pertaining to departmental library.

283 responses



K. Average of the overall statement of student satisfaction pertaining to sports facilities.



Suggestions given by students

- 1. Well equipped computer room
- 2. More reference books in library
- 3. More practical based learning
- 4. Wi-Fi in classrooms
- 5. Educational tour
- 6. New edition books should be available
- 7. .Smart class.

Follow up action

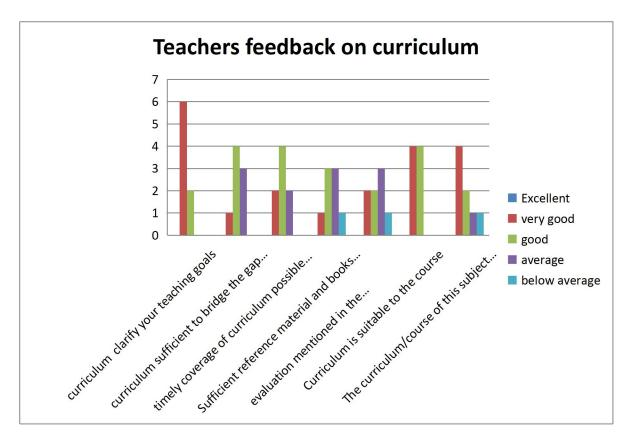
The suggestions were discussed in the college meeting and it was decided to take necessary action to implement the suggestions to the extent they are viable.

Teachers feedback Report on curriculum

Teachers feedback on curriculum has been taken from faculty members and analyzed. Besides feedback on curriculum suggestions have been taken for overall improvement and other significant and innovative ideas have been implemented through proper procedure.

S.no.	Statements	Excellent	Very	Good	Average	Below
			good			average
1	Curriculum clarify your teaching goals	0	6	2	0	0
2	curriculum sufficient to bridge the gap between industry standards/ current global scenarios and academics?	0	1	4	3	0
3	Timely coverage of curriculum possible in the mentioned number of hours	0	2	4	2	0
4	Sufficient reference material and books are available for the topics mentioned in the curriculum	0	1	3	3	1
5	Evaluation mentioned in the curriculum are sufficient for providing proper assessment	0	2	2	3	1
6	Curriculum is suitable to the course	0	4	4	0	0
7	The curriculum/course of this subject increased my knowledge and perspective in the subject area.	0	4	2	1	1

Most of the teachers strongly agree with the different parameters of the curriculum Analysed Feedback shown pictorically as below:

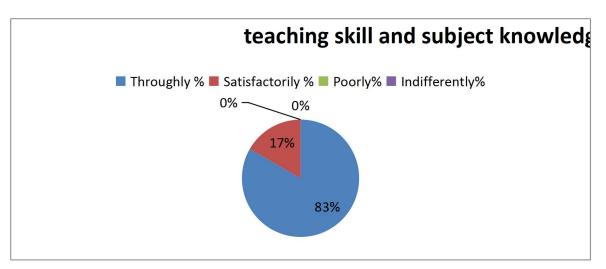


Teachers responses are given due consideration by principal and the opinion of the teachers is taken by principal for making decisions in various matters. In the meeting of staff council important matters are discussed for planning various activities.

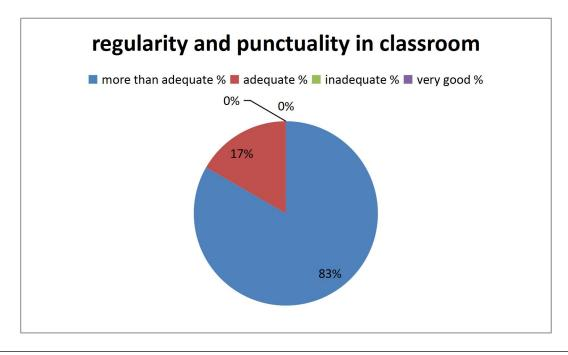
Students Feedback on Teachers

An effort was made to access the student feedback on teachers. As many as 5 questions were asked to the student on the various aspects like teaching skill, regularity and punctuality in classroom, illustration and communication skill, behaviour with students, Competence in completion of syllabus.

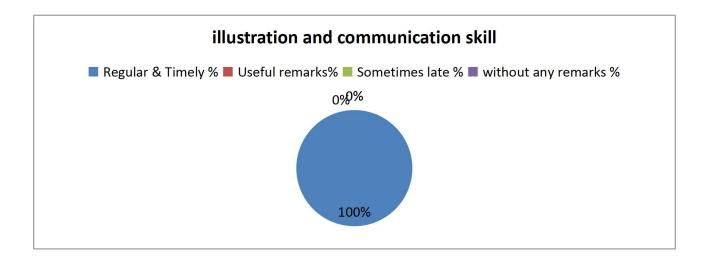
1. Average of the overall statement of student satisfaction pertaining to teaching skill.



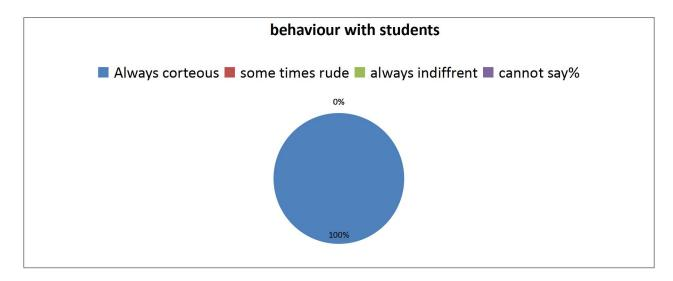
2. Average of the overall statement of student satisfaction pertaining to regularity and punctuality in classroom.



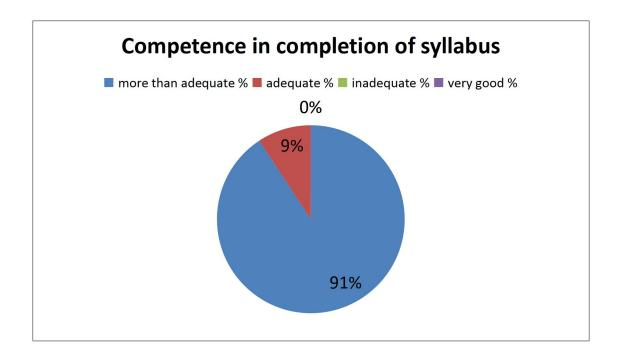
3. Average of the overall statement of student satisfaction pertaining to illustration and communication skill.



4. Average of the overall statement of student satisfaction pertaining to behaviour with students.



5. Average of the overall statement of student satisfaction pertaining to Competence in completion of syllabus.



MAJOR OBSERVATIONS AND RECOMMENDATIONS

- 1. It was found that, over 83 % students feel that, the teacher's regularity to class was good. Therefore, it was recommended to the teacher's that, they should maintain the regularity and improve it to satisfy remaining students.
- 2. It was noticed that, over 83% students have said that, the teacher's preparation to class was good. It was recommended to the teachers should continue in preparing to classes on regular basis.
- 3. It was observed that, almost majority of students have said that, the teacher's presentation and communication skills were good.
- 4. It was recommended to the teachers should continue maintaining and improving effectiveness of presentation and communication skills in classes so that remaining students enjoy the classes.
- 5. It was observed that, over 91% of students feel that the teachers have competence in completion of syllabus. . It is recommended to the teachers to give sufficient time for interaction to the students